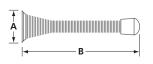
GENERAL HARDWARE

FLEXIBLE WALL-MOUNTED DOOR STOPS

3515





- For interior use
- Flexible steel spring
- Includes wood screw

FINISHES

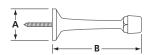
15 Satin nickel

MODEL	FINISH	øΑ	В	/BOX	/CASE
3515	-15	15/ ₁₆ (23.8)	3 (76)	50	500
INI (MAM)					

RIGID WALL-MOUNTED DOOR STOP

6131





- For interior use
- Solid brass
- Integrated wood screw

FINISHES

15 Satin nickel

MODEL	FINISH	øΑ	В	/BOX	/CASE
6131	-15	1 (25.4)	3 (76)	25	250
IN (MM)					_

CONVEX & CONCAVE WALL-MOUNTED DOOR STOP

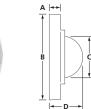
C231, C233

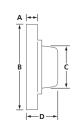


C231-26D



C233-26D





- Zinc die-cast
- Non-marking rubber
- Concealed mounting screwsIncludes wood screw, drywall
- anchors

FINISHES

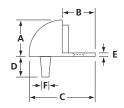
26D Satin chrome

MODEL	FINISH	Α	øΒ	øС	D	/BOX	/CASE
C231	-26D	5/16 (7.9)	2 ½ (64)	1 5/16 (33.3)	1 (25.4)	25	250
C233	-26D	5/16 (7.9)	2½ (64)	1 <mark>5/</mark> 16 (33.3)	1 (25.4)	25	250
IN (MM)							

GENERAL HARDWARE

DOME STOP-LOW





- For use with low or no threshold
- Heavy-duty zinc die-cast
- Non-marking rubber stop
- Includes wood screw and plastic anchor

#T201 Riser allows easy conversion to threshold or carpet use

FINISHES

26D Satin chrome

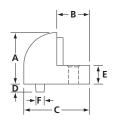


MODEL	FINISH	Α	В	øС	D	Е	øF	/BOX	/CASE
C200	-26D	1 (25.4)	7/8 (22.2)	1 ¾ (44.5)	3/4 (19.1)	³ / ₃₂ (2.4)	³ / ₁₆ (4.8)	10	200
T201	-26D	_	_	13/4 (44.5)	_	1/4 (6.4)	_	50	500
IN (MM)									

DOME STOP-HIGH







- For use with a threshold or undercut doors
- Heavy-duty zinc die-cast
- Non-marking rubber stop
- Includes wood screw and plastic anchor

FΙ	NI	ISH	IFS	

26D Satin chrome

MODEL	FINISH	А	В	øС	D	Е	øF	/BOX	/CASE
C218	-26D	1 7 / ₁₆ (36.5)	7 / ₈ (22.2)	1³⁄₄ (44.5)	3/ ₄ (19.1)	1/2 (12.7)	³ / ₁₆ (4.8)	10	200

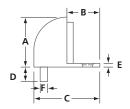
IN (MM)

DOME STOP-UNIVERSAL

C229



C229-26D



- For use with or without threshold
- Heavy-duty zinc die-cast
- Non-marking rubber stop
- Includes wood screw and plastic anchor

FΙ	N	ıcı	н	F۲	

26D Satin chrome

MODEL	FINISH	А	В	øС	D	Е	øF	/BOX	/CASE
C229	-26D	1 7/ 16 (36.5)	¹³ / ₁₆ (20.6)	1 ¾ (44.5)	7/₁₆ (11)	1/8 (3.2)	7 / ₃₂ (5.6)	10	200

IN (MM)

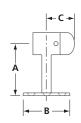
GENERAL HARDWARE

FLOOR-MOUNTED DOOR STOP

R470







- For exterior / interior use
- Solid brass
- Non-marking rubber tip
- Includes wood screws

#R470REP - Replacement rubber tip

FINISHES

26D Satin chrome

3 Polished brass

MODEL	FINISH	А	øΒ	С	/BOX
R470	-26D, -3	2½ (64)	2 ³/16 (56)	15/16 (33.3)	12

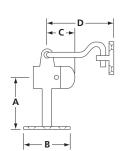
IN (MM)

FLOOR-MOUNTED DOOR STOP WITH HOOK

R472



R472-26D



- For exterior / interior use
- Solid brass
- Non-marking rubber tip
- Includes wood screws

#R470REP - Replacement rubber tip

FINISHES

26D Satin chrome

3 Polished brass

MODEL FINISH	Α	øΒ	С	D	/BOX
R472 -26D, -3	2½ (64)	2 <mark>3/16</mark> (56)	1 5/16 (33.3)	2 ¾ (70)	10

IN (MM)

GENERAL HARDWARE

WALL-MOUNTED DOOR STOP

R474



R474-26D



- For exterior / interior use
- Solid brass
- Non-marking rubber tip
- Includes wood screws

#R470REP - Replacement rubber tip

FINISHES

26D Satin chrome3 Polished brass

MODEL	FINISH	А	øΒ	/BOX
R474 -26D, -3	-26D -3	31/2	23/16	12
	(89)	(56)	12	

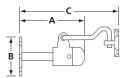
IN (MM)

WALL-MOUNTED DOOR STOP WITH HOOK

R476, R477



R476-26D



- For exterior / interior use
- Solid brass
- Non-marking rubber tip
- Includes wood screws

#R470REP - Replacement rubber tip

FINISHES

26D Satin chrome

3 Polished brass

MODEL FINISH	А	øΒ	С	/BOX
R476 -26D, -3	3½ (89)	2 ³/16 (56)	5 ½ (133.4)	12

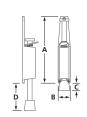
IN (MM)

GENERAL HARDWARE

PLUNGER TYPE DOOR HOLDER

1015.02





- Heavy duty zinc die-cast
- Non-marking rubber tip

#1015REP - Replacement rubber tip

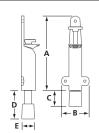
MODEL	FINISH	А	В	С	D	/BOX
1015.02	Silver Paint	6 ½ (165)	1 ³/16 (30.2)	7/₁₆ (11.1)	2 3/8 (60)	6

IN (MM)

PLUNGER TYPE DOOR HOLDER

1026.02





- Steel construction
- Non-marking rubber tip

#1026.00 - Replacement rubber tip

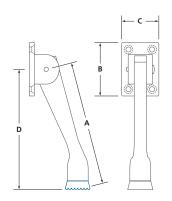
MODEL	FINISH	А	В	С	D	E
1026.02	Silver Paint	6 ¾ (172)	2½ (63.5)	1½ (38.1)	2 ¾ (70)	1 1/8 (28.6)
IN (MM)						

KICK-DOWN DOOR HOLDERS

17, 18-5







FINISHES 26D Satin chrome 3 Polished brass

MODEL	FINISH	MATERIAL	Α	В	С	D	REPLACEMENT TIP	SCREWS*	/BOX
17	-26D	Zinc die-cast	5 (127)	2 (50.8)	1 3/8 (34.9)	4 ¾ (121)	#17REP	Wood	10
18-5	-20D, -26D, -3	Brass	5 (127)	2 (50.8)	1 3/8 (34.9)	4¾ (121)	#18REP	Wood	12
IN (MM)	(*) SCREWS INCLUDED								

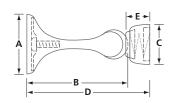
PARAMOUNT

GENERAL HARDWARE

MAGNETIC DOOR HOLDER AND STOP

MDH





- Floor or wall mountable
- Zinc die-cast material
- Spring loaded stop
- Concealed mounting
- Mounting hardware included: wood screws

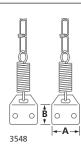
MODEL	FINISH	А	В	С	D	E	/CASE
SMDH	-15, -26D, -3	1 ¾ (44.5)	3 (76)	1 3/16 (30)	3 5/8 (93)	3/ ₄ (19)	10

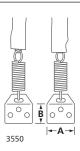
IN (MM) 15: SATIN NICKEL 26D: SATIN CHROME 3: POLISHED BRASS

GENERAL HARDWARE

CHECK CHAINS 3548, 3550







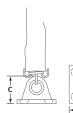
- Steel chain
- Two tension coil springs
- Stamped steel mounting brackets, zinc plated
- Mounting hardware included: self-tapping screws

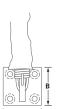
#3550 - Includes grey vinyl cover, with two expansion rings

COMMERCIAL CHECK CHAINS

3560, 3561







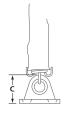
- Heavy-duty welded chain
- Two compression coil springs
- Zinc die-cast mounting brackets, zinc plated
- Grey vinyl cover
- Mounting hardware included: self-tapping screws

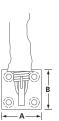
MODEL	FREE LENGTH	Α	В	С	PER BOX	
2560	27	1%16	1%16	11/8	6	
3560	(685.8)	(39.7)	(39.7)	(28.6)	6	
3561	31	1%16	1%16	11/8	C	
3301	(787.4)	(39.7)	(39.7)	(28.6)	6	
N (MM)						

HEAVY DUTY COMMERCIAL CHECK CHAIN

3562







- Extra heavy-duty welded chain
- Two heavy-duty coil springs with stainless steel linkage
- Brass die-cast mounting brackets, satin chrome finish
- Grey textured vinyl cover
- Mounting hardware included: self-tapping screws

MODEL	FREE LENGTH	Α	В	С	PER BOX
3562	32 ½ (825.5)	1 %16 (39.7)	1 %1 6 (39.7)	1 ³ / ₁₆ (30.2)	6
	(023.3)	(33.7)	(33.7)	(30.2)	